

## Two-Axis XY Nanopositioning Stages

# **ANT95XY**

## Ultra-Smooth Motion, Compact Form Factor

Our ultra-compact ANT95XY stages deliver superior planar performance with excellent geometric characteristics, thanks to an integrated two-axis design. Equipped with high-stiffness crossed-roller bearings, high-resolution position feedback and ironless linear motors to achieve the smoothest, most precise motion in its class, ANT95XY stages can be further enhanced with ultra high-accuracy 2D calibration to optimize your high-precision inspection or manufacturing process.

### **Key Applications**

ANT95XY is ideal for multi-axis applications that require high precision and dynamic positioning performance, including:

- Photonics assembly and inspection
- ◆ Fiber alignment and optimization
- Optics manufacturing, testing and inspection
- Sensor testing and qualification
- Semiconductor processing and inspection
- Research and laboratory applications



#### **KEY FEATURES:**

- OPTIMIZES ORTHOGONALITY, STRAIGHTNESS
  & FLATNESS with integrated XY design
- Guarantees TWO-DIMENSIONAL ACCURACY OF
  ±250 nm or better with ULTRA calibration option
- ◆ Achieves MINIMUM INCREMENTAL MOTION TO 0.5 nm
- Features high-precision crossed-roller bearings for EXCELLENT DYNAMIC PERFORMANCE & GENEROUS LOAD CAPACITY
- MAXIMIZES PROCESS THROUGHPUT & RELIABILITY with ironless direct-drive linear motor
- ABSOLUTE and ULTRA-HIGH RESOLUTION incremental encoder options are available

#### **ANT95XY SERIES SPECIFICATIONS**

Mechanical Specifications		ANT95XY-025	ANT95XY-050	
Travel		25 mm x 25 mm	50 mm x 50 mm	
Accuracy <sup>(1)</sup>	Base Performance (-PL1)	±2.5 μm		
	Plus Performance (-PL3) <sup>(2)</sup>	±250 nm (-E1, -E2, -E3) ±200 nm (-E4)		
		· /		
	Ultra Performance (-PL4) <sup>(2)</sup>	±250 nm (-E1, -E2, -E3) ±200 nm (-E4)		
Repeatability (Bidirectional) <sup>(1)</sup>		±75 nm		
Resolution		1 nm (-E1)		
(Minimum Incremental Motion)		5 nm (-E3) 0.5 nm (-E4)		
G1 - 1 - 1 - (1)		` '		
Straightness <sup>(1)</sup>	Base Performance (-PL1)	±1.0 μm		
	Plus Performance (-PL3) <sup>(2)</sup>	±1.0 μm		
	Ultra Performance (-PL4)(2)	±250 nm		
Flatness <sup>(1)</sup>		±1.0 µm		
Pitch		10 arc sec		
Roll		10 arc sec		
Yaw		5 arc sec		
Orthogonality	Base Performance (-PL1)	10 arc sec		
	Plus Performance (-PL3) <sup>(2)</sup>	3 arc sec		
	Ultra Performance (-PL4)(2)	1 arc	Sec	
Maximum Speed		500 mm/s (Upper Axis: -E1, -E3, -E4) 145 mm/s (Upper Axis: -E2)		
Maximum Accele	eration (No Load)	4.5 g	2.75 g	
Speed Stability	ration (no Loud)	See graph for typ	<u>~</u>	
Settling Time		See graph for typical performance		
In-Position Stabi	lity <sup>(3)</sup>	<1 nm (-E1)		
		<5 nm (-E3)		
		<0.5 nm (-E4)		
Load Capacity <sup>(4)</sup>		4 kg	6 kg	
Moving Mass	Upper Axis	0.45 kg	0.83 kg	
	Lower Axis	1.30 kg	2.33 kg	
Stage Mass		-	1.92 kg 3.47 kg	
Material		Anodized Aluminum		
MTBF (Mean Time Between Failure)		30,000 Hours		

#### Notes:

- 1. Certified with each stage.
- 2. Requires the use of an Aerotech controller.
- 3. In-position stability is reported as 3-sigma value. Requires a 1 Vpp encoder.
- 4. Payload specifications assume payload is centered on-axis.
- 5. Specifications for BASE and PLUS are reported per-axis, measured 25 mm above the tabletop. Specifications for ULTRA are reported as XY, measured 25 mm above the tabletop. Performance depends on the payload and workpoint. Consult factory for more information.
- 6. To ensure the achievement and repeatability of specifications over an extended period of time, environmental temperature must be controlled to within 0.25°C per 24 hours. Consult factory for more information.

<b>Electrical Specifications</b>	ANT95XY-025	ANT95XY-050	
Drive System	Brushless Linear Servomotor		
Feedback	Noncontact Linear Encoder 1 Vpp with 20 μm signal period (-E1) Digital RS422 with 5 nm electrical resolution (-E2) BiSS-C absolute + incremental 1 Vpp linear dual-track encoder (-E3) 1 Vpp with 4 μm signal period (-E4)		
Maximum Bus Voltage	±40 VDC		
Limit Switches	5 V, Normally Closed		
Home Switch	Nea	Near Center	



#### **ANT95XY SERIES ORDERING INFORMATION**

#### Travel (Required)

-025	25 mm x 25 mm travel
-050	50 mm x 50 mm travel

#### Feedback (Required)

-E1	Incremental linear encoders, 1 Vpp amplified sine output
-E2	Incremental linear encoders, digital RS422 output, 5 nm electrical resolution
-E3	Absolute + Incremental 1 Vpp linear dual-track encoder
-F4	Incremental linear encoders, 1 Vpn amplified sine output, high-performance

#### **Mounting Plate (Optional)**

-MP Mounting plate

#### Performance Grade (Required)

-PL1	Base performance	

-PL3 High-accuracy performance, PLUS-PL4 Ultra high-accuracy performance, ULTRA

#### **Integration (Required)**

Aerotech offers both standard and custom integration services to help you get your system fully operational as quickly as possible. The following standard integration options are available for this system. Please consult Aerotech if you are unsure what level of integration is required, or if you desire custom integration support with your system.

#### -TAS Integration - Test as system

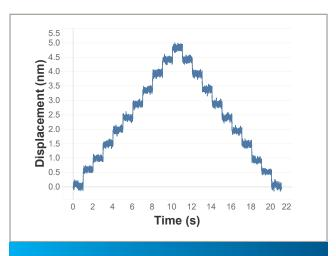
Testing, integration, and documentation of a group of components as a complete system that will be used together (ex: drive, controller, and stage). This includes parameter file generation, system tuning, and documentation of the system configuration.

#### -TAC Integration - Test as components

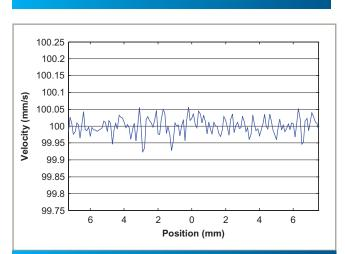
Testing and integration of individual items as discrete components that ship together. This is typically used for spare parts, replacement parts, or items that will not be used together. These components may or may not be part of a larger system.



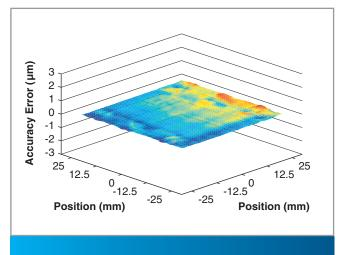
#### **ANT95XY SERIES PERFORMANCE**



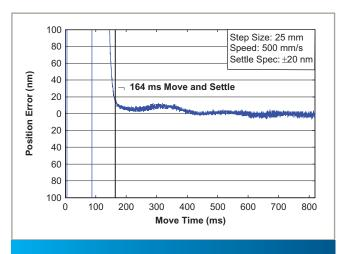
ANT95XY-025-E4 lower axis 0.5 nm step plot. Best-in-class resolution and exceptional in-position stability for large-travel stages.



ANT95XY-025-PL3 velocity performance at 100 mm/s and 1 kg payload for the X (lower) axis. This outstanding speed stability enhances most scanning or laser machining applications.



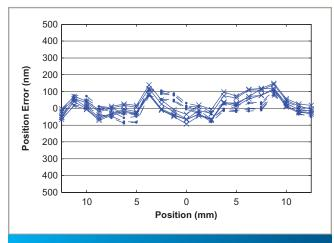
ANT95XY-050-PL4 – exceptional 2D system accuracy with Aerotech's ULTRA version.



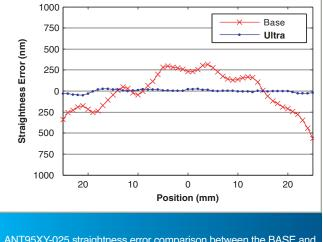
ANT95XY-025-PL3 step and settle performance at full travel and 1 kg payload for the X (lower) axis. Industry-best settling times significantly improve throughput for most applications.



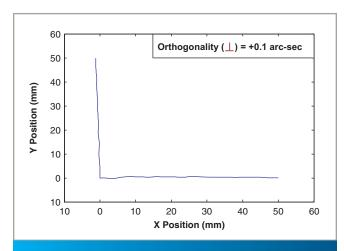
#### **ANT95XY SERIES PERFORMANCE**



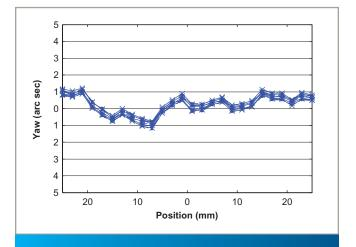
ANT95XY-025-PL3 accuracy and repeatability, five runs, bidirectional for the X (lower) axis. The total accuracy of 240 nm over 25 mm travel is significantly better than other offerings and half of its stated specification.



ANT95XY-025 straightness error comparison between the BASE and ULTRA models shows a dramatic improvement in this specification.



ANT95XY-050-PL4 orthogonality. The plot is exaggerated 10,000X for clarity. The ULTRA model orthogonality is a twenty-fold improvement over the BASE model orthogonality.

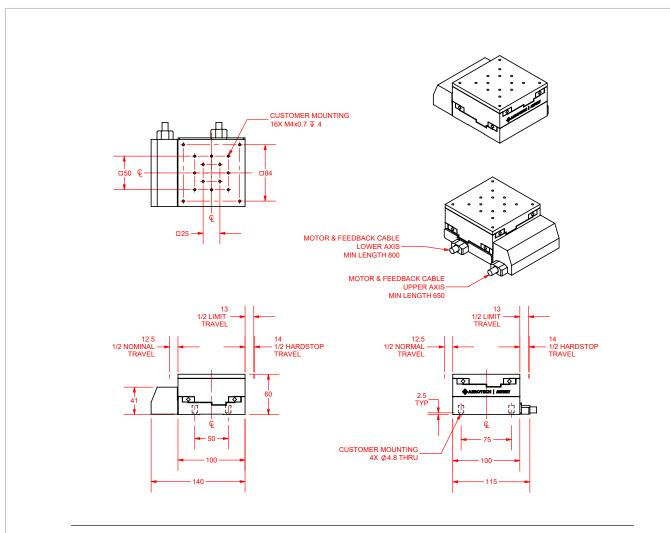


ANT95XY-050-PL3 Y (upper) axis yaw, five runs, bi-directional. Highly repeatable, lowest angular error over full travel.

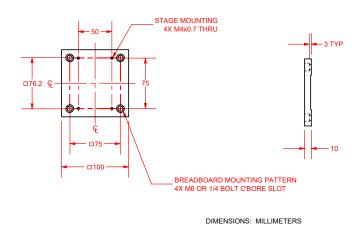


#### **ANT95XY-025 DIMENSIONS**

ANT95XY-025



#### -MP (MOUNTING PLATE, BREADBOARD)









#### **ANT95XY-050 DIMENSIONS**

ANT95XY-050

