
# LINEAR STAGES ATX165SL/SLE SERIES



Aerotech's ATX165SL and ATX165SLE linear positioning stages combine the performance capabilities of a high-precision crossed-roller-bearing positioner with the convenience and simplicity of a ball-screw drive mechanism. Outstanding motion performance and a variety of advanced options and features offer superb value and make the ATX165SL/SLE an excellent choice to use in high-performance applications.

### **Superior Motion Performance**

Featuring anti-creep crossed-roller bearings and a precision-ground, fine-pitch ball-screw, the ATX165SL/SLE boasts excellent geometric performance and minimal angular error motion. With up to 250 mm of nominal travel, the ATX165SL/SLE offers superior minimum incremental step size and in-position stability compared to other stages that utilize recirculating ball bearings. This makes the ATX165SL/SLE ideal for many high-precision tasks such as vertical positioning of sensors and cameras, optics focusing, and beamline measurement and manipulation applications.

## **Linear Encoder Option**

The ATX165SLE offers an integral center-mounted linear encoder

to provide direct position measurement at the stage's moving carriage. The typical effects of backlash commonly associated with screw drives are virtually eliminated when using the linear encoder as a position feedback device. Applications that require exacting workpoint performance benefit greatly from the ATX165SL's direct linear encoder. Options are available with either incremental (1 Vpp and digital TTL) or absolute output signals.

### **Design and Integration Flexibility**

The ATX165SL/SLE is designed with a variety of standard features and available options, allowing it to be easily integrated into a larger subsystem or machine, or to serve as a stand-alone positioning axis. It mounts to both metric and English optical tables and features a versatile customer mounting interface on the moving carriage to which other positioning stages or equipment can be mounted. Brushless, slotless servomotors, with or without a holding brake, as well as stepper motors, are available options. The ATX165SL/SLE can be equipped with an optional motor foldback kit in order to reduce the overall length of the stage. This is particularly useful in vertical-axis applications

## PRODUCT HIGHLIGHTS -

Travel lengths up to 150 mm with anti-creep crossed-roller bearings

Optional center-mounted linear encoder for direct position feedback

Versatile features and options enable convenient integration into a larger machine or use as a standalone positioning axis

Vacuum- and cleanroom-compatible versions available

Available with ThermoComp™ for reliable performance in changing environments



where space is limited. Vacuum- and cleanroom-compatible variants are also available.

### Mitigate Thermal Errors with ThermoComp™

Temperature changes and thermal effects are often the most detrimental sources of error in precision machines, and screw drives are particularly susceptible. All ATX-series stages are

available with Aerotech's ThermoComp™ feature, an integrated temperature compensation solution that delivers accurate and dependable positioning performance in the presence of thermal disturbances. It protects the stage from the effects of variable-temperature environments and friction-induced self-heating, ultimately providing stability to the user's process, even in extreme industrial environments.

## ATX165SL/SLE Series Specifications

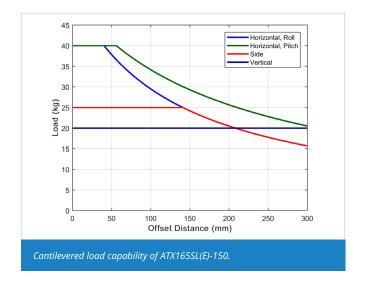
Mechanical Specifications			ATX165SL/ATX165SLE		
Travel			150 mm	200 mm	250 mm
Accuracy <sup>1</sup>	SL U	ncalibrated	±8 μm		±9 μm
		alibrated <sup>2</sup>	±1 μm	±1 μm	±1 μm
	SLE UI	ncalibrated	±4 μm	±5 μm	±6 μm
		alibrated²	±0.4 μm	±0.5 μm	±0.5 μm
Resolution (Minimum Incremental Motion	SL		0.05 μm³ 0.1 μm⁴		
	SLE		0.025 μm (-E1 feedback option) <sup>5</sup> 0.1 μm (-E2 feedback option) 0.2 μm (-E3 feedback option)		
Bidirectional	SL		±0.5 μm		
Repeatability <sup>1</sup>	SLE		±0.15 μm	±0.2 μm	±0.25 μm
Horizontal Straightness		±1.75 μm	±2.0 μm	±2.25 μm	
Vertical Straightness <sup>1</sup>		±1.75 μm	±2.0 μm	±2.25 μm	
Pitch			80 μrad (12 arc-sec)	85 µrad (14 arc-sec)	90 μrad (16 arc-sec)
Yaw		80 μrad (8 arc-sec)	85 μrad (10 arc-sec)	90 μrad (12 arc-sec)	
Maximum Speed <sup>₅</sup>	2.0 mm/rev Ball Screw	Servo Motor (-M1, -M2, -M5, -M6)	100 mm/s		
		Servo Motor (-M3, -M4, -M7, -M8)	130 mm/s		
		Stepper Motor (-M9)	25 mm/s		
Load Capacity	Horizontal		40 kg		
	Side		25 kg		
	Vertical (Axial)		20 kg		
Moving Mass			3.4 kg	3.8 kg	4.1 kg
Stage Mass (No Motor)			12.3 kg	13.7 kg	15.0 kg
Material		Anodized aluminum			

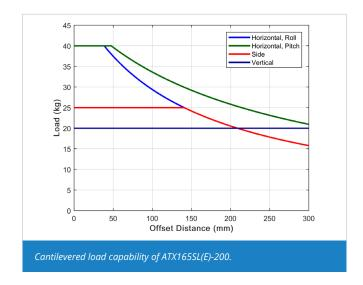
- 1 Certified with each stage.
- 2 Available with Aerotech controllers.
- 3 Achieved with Aerotech rotary motor with amplified sine encoder. Specification is unidirectional.
- 4 Achieved with Aerotech rotary motor with 10,000 lines/rev digital encoder. Specification is unidirectional.
  5 Requires motor with 1 Vpp amplified sine encoder (-M3, -M4 motor options) and linear amplifier.
- Requires the selection of an appropriate amplifier with sufficient voltage and current.

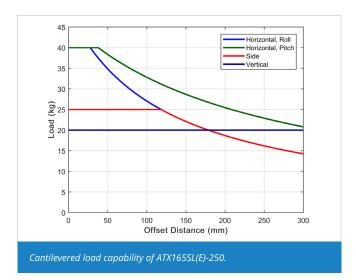
Electrical Specifications	ATX165SL/ATX165SLE	
Drive	Brushless Rotary Servomotor (-M1 through -M4) Stepper Motor (-M5)	
Feedback (Linear Encoder - SLE Version Only)	Incremental: 1 Vpp (-E1 feedback option) or 0.05 μm TTL (-E2 feedback option) Absolute: EnDat 2.2 (-E3 feedback option)	
Feedback (Rotary Encoder)	Incremental: 10,000-Line TTL (-M1, -M2, -M5, -M6 motor options) or 1000-Line 1 Vpp (-M3, -M4, -M7, -M8 motor options)	
Maximum Bus Voltage	320 VDC	
Limit Switches	5 V, Normally Closed	

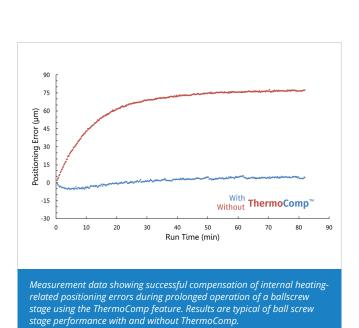


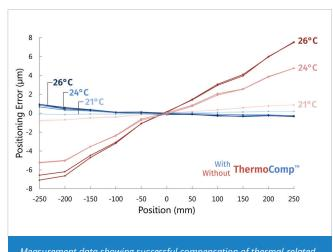
## ATX165SL/SLE Series Specifications





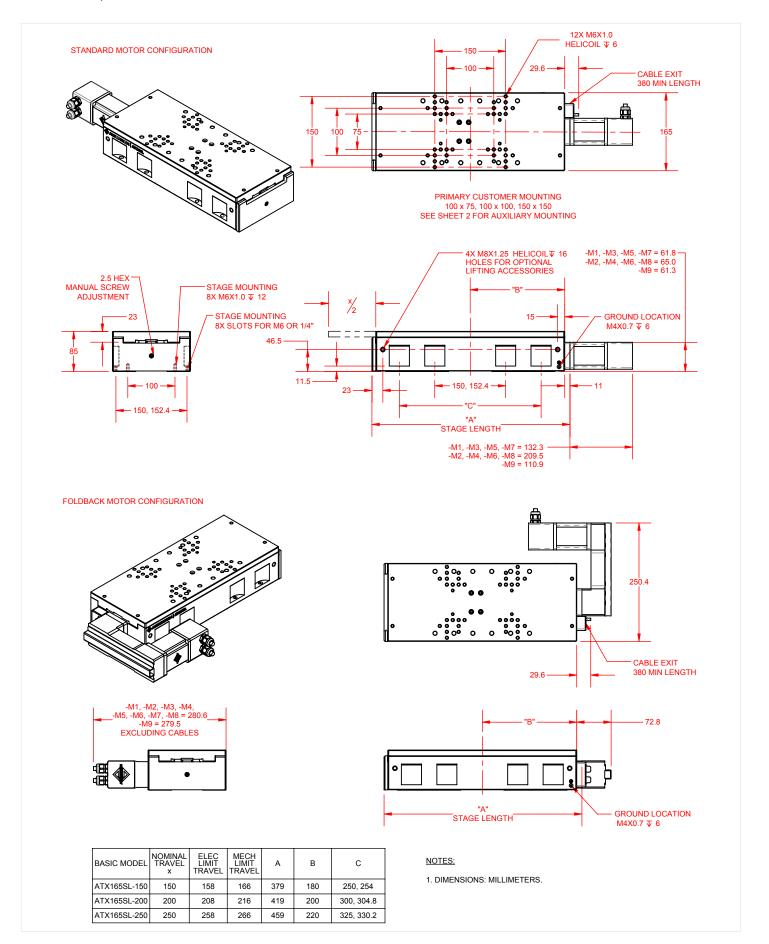




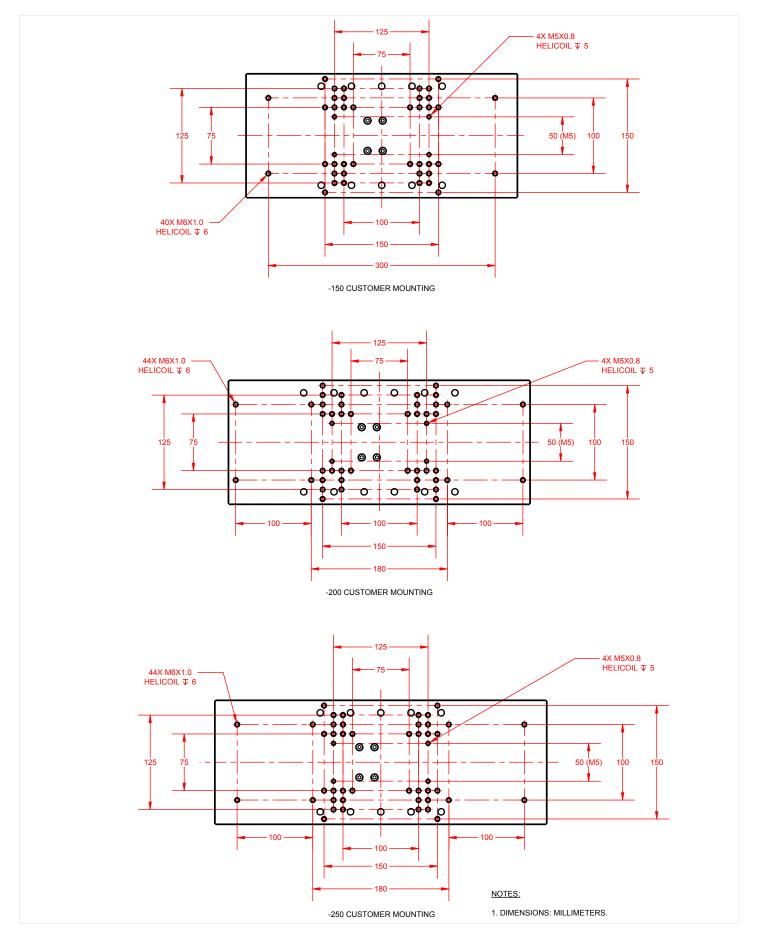


Measurement data showing successful compensation of thermal-related positioning errors at several temperatures using the ThermoComp feature. Results are typical of stage performance with and without ThermoComp.

## **ATX165SL/SLE Series Dimensions**



## ATX165SL/SLE Series **Dimensions**



## ATX165SL/SLE Series Ordering Information

## **Direct Linear Feedback (Required)**

SL No direct linear feedback
SLE-E1 Incremental linear encoder, 1 Vpp

SLE-E2 Incremental linear encoder, 0.05 µm digital TTL output

SLE-E3 Absolute linear encoder

## **Travel (Required)**

-150	150 mm travel
-200	200 mm travel
-250	250 mm travel

## **Motor (Optional)**

-M1	BMS60 brushless servomotor and 10,000-line TTL encoder
-M2	BMS60 brushless servomotor, 10,000-line TTL encoder, and brake
-M3	BMS60 brushless servomotor and 1000-line 1 Vpp encoder
-M4	BMS60 brushless servomotor, 1000-line 1 Vpp encoder, and brake
-M5	BM75 brushless servomotor and 10,000-line TTL encoder
-M6	BM75 brushless servomotor, 10,000-line TTL encoder, and brake
-M7	BM75 brushless servomotor and 1000-line 1 Vpp encoder
-M8	BM75 brushless servomotor, 1000-line 1 Vpp encoder, and brake
-M9	SM60 stepper motor, high voltage

## Foldback Kit (Optional)

-FB1 Foldback kit for .250 inch diameter shaft NEMA 23 motor (standard)

-FB2 Foldback kit for .375 inch diameter shaft NEMA 23 motor

## **Motor Orientation (Optional)**

-2	Bottom cable exit, optional orientation
-3	Left-side cable exit, standard orientation
-5	Right-side cable exit, optional orientation
-8	Right-side foldback, standard orientation

-9 Right-side foldback with bottom cable exit, optional orientation

-12 Left-side foldback, optional orientation

-13 Left-side foldback with bottom cable exit, optional orientation

## **Coupling (Optional)**

-CP1 Coupling for 0.250 inch diameter shaft

-CP2 Coupling for 0.375 inch diameter shaft, required for BMS100/BM130 motor

## **Lifting Hardware (Optional)**

-LF1 Lifting handles -LF2 Hoist rings

#### ThermoComp (Optional)

-TCMP ThermoComp integrated thermal compensation

## **Metrology (Required)**

-PL1 Metrology, uncalibrated with performance plots
-PL2 Metrology, calibrated (HALAR) with performance plots

## **Integration (Required)**

Aerotech offers both standard and custom integration services to help you get your system fully operational as quickly as possible. The following standard integration options are available for this system. Please consult Aerotech if you are unsure what level of integration is required, or if you desire custom integration support with your system.

-TAS Integration - Test as system

Testing, integration, and documentation of a group of components as a complete system that will be used together (ex: drive, controller, and stage). This includes parameter file generation, system

tuning, and documentation of the system configuration.

-TAC Integration - Test as components

Testing and integration of individual items as discrete components. This is typically used for spare parts, replacement parts, or items that will not be used or shipped together (ex: stage only). These

components may or may not be part of a larger system.

