Servo Controller Automation1 XI4

Control Any Amplifier

The Automation1 XI4 servo controller brings precision Automation1 servo control to any analog transconductance amplifier. Each XI4 axis of control generates an analog voltage command -- required by analog amplifiers to control the output current to a servo motor -- and receives encoder and axis feedback signals. The XI4 comes in both 2- and 4- axis configurations, each with an independent 20 kHz servo control loop. For added flexibility, each axis on the XI4 can be configured to output clock and direction control signals.

Automation1

The XI4 is a part of the user-friendly Automation1 motion control platform, which includes the following:

- Development Software
- Controls
- Motor Drives
- Fiber-Optic HyperWire® Communication Bus



KEY FEATURES:

- Supports SINGLE CONNECTOR axis interface including analog control output, encoder feedback, 2x EOT limit inputs, marker input, amplifier enable & fault, plus optional absolute encoder support
- Features up to 4 axes of 20 kHz CLOSED-LOOP SERVO control
- Features one ANALOG CURRENT COMMAND per axis
- Includes ONE-AXIS PSO standard with multi-axis options
- Include 8/8 DIGITAL I/O (optically isolated), 1x high speed input & dedicated PSO output

AUTOMATION1 XI4 SPECIFICATIONS

CATEGORY	SPECIFICATION
HyperWire Communication	2x HyperWire small form-factor pluggable (SFP) ports
Control Output ⁽¹⁾	Supports two or four axes of stepper current command (±10 V) or clock & direction control
Control Supply	Voltage: 24 VDC
	Current, 2 Axis Unit: 2 A max, 0.45 A typical
	Current, 4 Axis Unit 2 A max, 0.6 A typical
User Power Supply Output	5 VDC
Modes of Operation	Open loop
- · · · - ·	Closed loop
Protective Features	Output short circuit
	Control power supply undervoltage
	Standard:
	One-axis PSO (includes one-axis Part-Speed PSO)
	Optional: Two-axis PSO (includes two-axis Part-Speed PSO)
	Three-axis PSO (includes three-axis Part-Speed PSO)
	Three-axis Part-Speed PSO only
25-Pin Axis Connector	Servo current commands / stepper clock & direction output
	High-speed differential inputs (encoder sin, cos & marker)
	Absolute encoder interface (support optional)
	CW & CCW limits
	5 VDC power supply
Multiplier Options	Amplifier enable & fault
Multiplier Options	MX0 Option: Primary Encoder: 40 million counts-per-second square-wave input
	Auxiliary Encoder: 40 million counts-per-second square-wave input
	MX1 Option:
	Primary Encoder: 450 kHz sine-wave input, encoder multiplier up to x4,096*
	Auxiliary Encoder: 40 million counts per second square-wave input
	*Encoders multiplied with this input cannot be echoed out
Analog I/O	4x 16-bit differential, ±10 V analog input
Digital I/O Connector	4x 16-bit single-ended, ±10 V analog output 8x optically isolated digital inputs (externally powered, 5-24 VDC)
	8x optically isolated digital niputs (externally powered, 5-24 VDC)
	1x optically isolated high-speed inputs
	1x PSO TTL output
	1x 5 VDC power supply
Drive Array Memory	67.1 MB (16,777,216 32-bit elements)
High Speed Data Capture	Yes (50 ns latency)
Automatic Brake Control	Assignable digital output
E-Stop Sense Input	Assignable digital input
Absolute Encoder (Optional)	BiSS C Unidirectional; EnDat 2.1; EnDat 2.2
Position Command Update Rate	20 kHz
Operating Temperature	0 to 40 °C
Storage Temperature	-30 to 85 °C
Weight	0.59 kg (1.30 lb)

1. Single or two-phase current command output signals are available.

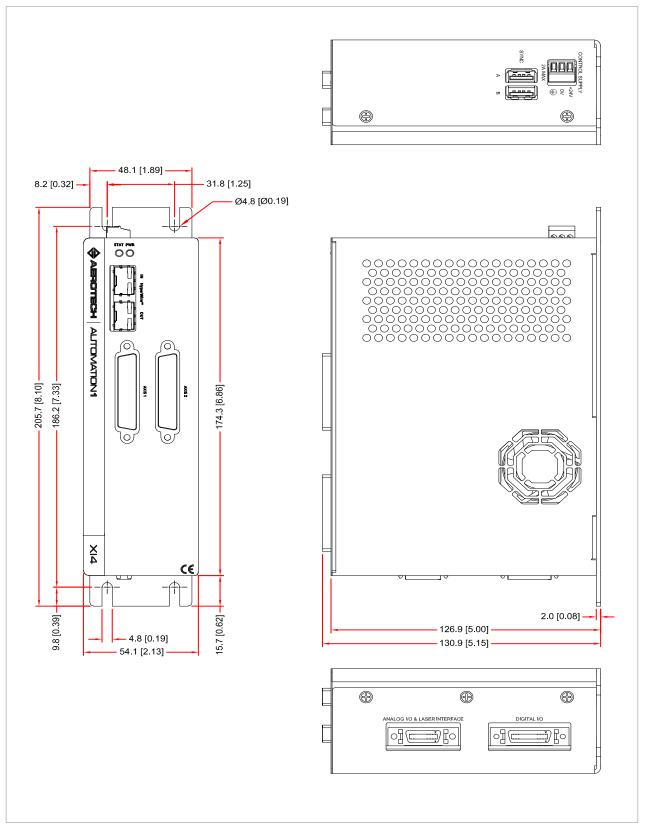


AUTOMATION1 XI4 ORDERING OPTIONS

2P1	2 Axes of Control, Standard Packaging
2P2	2 Axes of Control, OEM Packaging
4P1	4 Axes of Control, Standard Packaging
4P2	4 Axes of Control, OEM Packaging
Multiplier	
-MX0	No Encoder Multiplier (default)
-MX1	x4096 Multiplier (Primary), No Multiplier (Auxiliary)
Absolute Encoder	
A0	No Absolute Encoder Support (default)
A1	Absolute Encoder Support
PS0	
PSO1	One-axis PSO (includes one-axis Part-Speed PSO) (default)
PSO2	Two-axis PSO (includes two-axis Part-Speed PSO)
PSO3	Three-axis PSO (includes three-axis Part-Speed PSO)
PSO6	Three-axis Part-Speed PSO

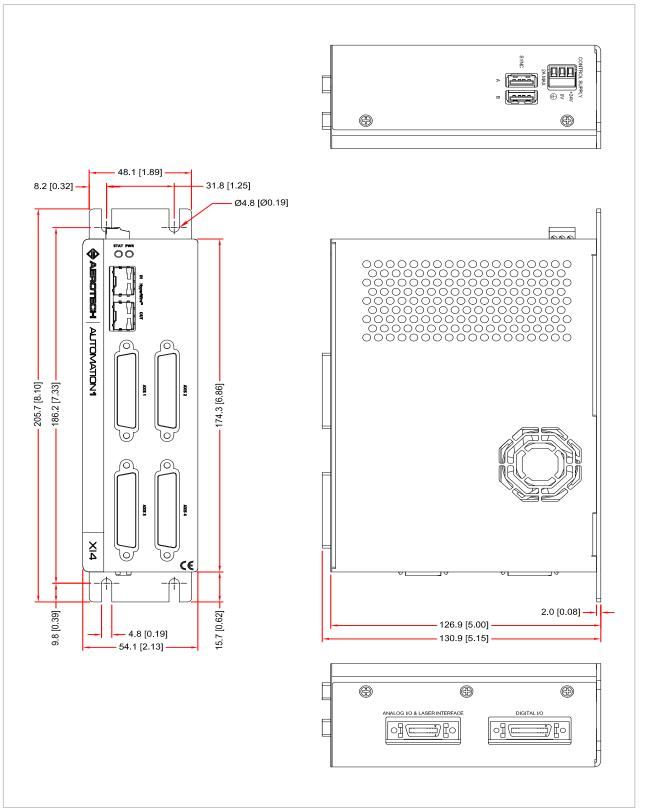


AUTOMATION1-XI4-2P1



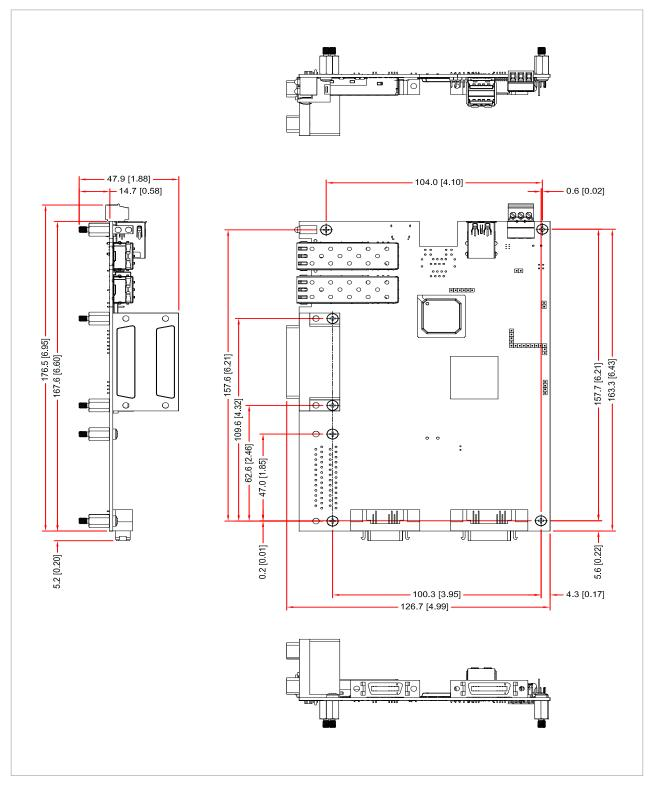


AUTOMATION1-XI4-4P1





AUTOMATION1-XI4-2P2





AUTOMATION1-XI4-4P2

